

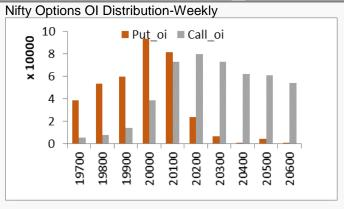
Daily Derivative Report

15TH Sept 2023

Nifty Futures	View
Nifty Active Futures	20172.00
Nifty Active Futures OI	1,08,53,300
Change in OI	738800
Premium / Discount	69.00
Inference	Long Build Up

Volatility							
India VIX Index	11.32						
Nifty ATM Call IV	10.66						
Nifty ATM Put IV	8.32						
PCR Index Options	1.04						
PCR F&O Total	0.86						

BankNifty Futures	View
BankNifty Active Futures	46114.00
BankNifty Active Futures OI	16,16,460
Change in OI	-148245
Premium / Discount	113.00
Inference	Short Covering



HIGHLIGHTS:

Nifty futures yesterday closed at 20172 on a positive note with 7.30% Increase in the open interest indicating Long Build Up.

Nifty Futures yesterday closed at a premium of 69 points compared to it's previous day premium of 55 points.

BankNifty yesterday closed at 46114 on positive note with 8.40% Decrease in open interest indicating Short Covering.

BankNifty Futures yesterday closed at a premium of 113 points compared to its previous day premium of 92 points.

In Yesterday Trading Session FII's

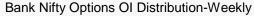
Sold Index Futures to the tune of 186 CR, Sold Index Option worth 17197 CR Sold Stock Futures to the tune of 749 CR

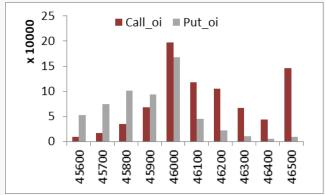
Net Sold in the derivative segment to the tune of 18133 crores.

While in Cash Segment

FII Bought 295 CR & DII Sold 51 CR

India VIX index is at 11.32 v/s 11.83 ATM CE IV 10.66 & PE IV 8.32





Yesterday Index options PCR is at 1.04 as compared to 1.25

Nifty Put options OI distribution shows that 20000 has highest OI concentration followed by 20100 & 19900 which may act as support for current expiry.

Nifty Call strike 20200 followed by 20100 witnessed significant OI concentration and may act as resistance for current expiry.

BankNifty Put options OI distribution shows that 46000 has highest OI concentration followed 45800 which may act as support for current expiry.

BankNifty Call strike 46000 followed by 46500 witnessed significant OI concentration and may act as resistance for current expiry.

SECURITIES IN BAN PERIOD: BALRAMCHINI, BHEL, DELTACORP HINDCOPPER, IBULHSGFIN, IEX, INDIACEM, MANAPPURAM, NATIONALUM, RECLTD, SAIL & ZEEL.

Stock Futures - Long Build

Symbol	Fut Price	% Chg	Open Interest	% Chg
BHEL	130.45	0.54%	96295500.00	27.91%
LALPATHLAB	2323.50	3.29%	818400.00	22.00%
BALRAMCHIN	437.05	4.72%	14624000.00	15.81%
GRANULES	335.95	4.28%	11568000.00	13.97%

Stock Futures - Short Build Up

Symbol	Fut Price	% Chg	Open Interest	% Chg
ASIANPAINT	3240.45	-1.14%	5405600.00	14.46%
PEL	1072.95	-0.46%	11576250.00	8.23%
PAGEIND	40168.10	-0.54%	169185.00	6.40%
ABBOTINDIA	23008.65	-0.43%	84280.00	6.20%



Nifty 50 Open Interest (OI) Dashboard

HIGHES	ST OPEN INTER	REST IN NIFT	Y 50 – STC	CKS CE & P	<u>E</u>
NIFTY 50	CE STRIKE	CE OI	СМР	PE Strike	PE OI
ADANIENT	2600	1178400	2522.9	2400	657000
ADANIPORTS	900	3129600	854	800	1484800
APOLLOHOSP	5100	209250	5101.15	4900	151125
ASIANPAINT	3300	567600	3240.45	3200	347400
AXISBANK	1000	3022500	1021.8	1000	2036875
BAJAJ-AUTO	5000	127750	4852.55	4600	84500
BAJAJFINSV	1600	867000	1554.6	1520	590000
BAJFINANCE	8000	511625	7499.25	7000	228875
BHARTIARTL	890	2138450	913.05	880	1190350
BPCL	360	2986200	359.85	350	1879200
BRITANNIA	4700	482400	4578.25	4500	177600
CIPLA	1300	1142700	1238.3	1240	906750
COALINDIA	260	11062800	278.6	250	11524800
DIVISLAB	3800	259800	3831.7	3700	95200
DRREDDY	6000	204750	5752.65	5600	96250
EICHERMOT	3400	299600	3394.3	3300	138950
GRASIM	2000	546725	1934	1800	263625
HCLTECH	1200	1656900	1287.1	1200	811300
HDFCBANK	1600	6127000	1645.65	1600	3411650
HDFCLIFE	660	1065900	647.7	650	584100
HEROMOTOCO	3100	565500	2995.45	2800	159600
HINDALCO	490	4067000	499.65	470	2668400
HINDUNILVR	2540	1509900	2506.5	2500	708000
ICICIBANK	1000	5606300	991.15	980	2095100
INDUSINDBK	1500	1040000	1458.85	1400	991000

HIGHE	ST OPEN INTE	REST IN NIF	TY 50 – STC	CKS CE & P	<u>E</u>
NIFTY 50	CE STRIKE	CE OI	СМР	PE Strike	PE OI
INFY	1480	3996000	1508.3	1500	1105200
ITC	460	14070400	451.55	450	4726400
JSWSTEEL	820	1945350	812.35	800	841050
KOTAKBANK	1900	1443600	1823.25	1800	1104000
LT	3000	1954500	2925.3	2700	1270500
LTIM	5500	189900	5518.05	5000	73950
M&M	1600	1674400	1573.6	1500	561400
MARUTI	11000	467200	10520.6	10000	415300
NESTLEIND	22500	15960	22498.3	22000	23200
NTPC	240	16725000	238.8	230	4479000
ONGC	185	48421450	188.35	185	8716400
POWERGRID	198.75	7376400	195.5	180	2552400
RELIANCE	2500	7353250	2461.7	2400	2663750
SBILIFE	1340	612000	1356.1	1300	273750
SBIN	600	16345500	599.4	600	4408500
SUNPHARMA	1160	2700600	1147.5	1100	354200
TATACONSUM	900	3303000	885.15	840	543600
TATAMOTORS	630	7048050	626.2	600	4733850
TATASTEEL	135	22902000	132.15	130	17886000
TCS	3600	1257900	3573.05	3300	675850
TECHM	1300	1761000	1280.2	1260	460200
TITAN	3200	558000	3262.45	3200	494250
ULTRACEMCO	9000	142800	8697.8	8000	77900
UPL	650	2887300	633.75	600	1805700
WIPRO	440	6384000	438.25	400	3261000

Participant wise Change in Open Interest for Today.

FII	TODAY	PREV DAY	NET	Net 1 Day Ago	DII	TODAY	PREV DAY	NET	Net 1 Day Ago
INDEX FUT	-1730	14424	58837	60567	INDEX FUT	25	471	-18790	-18815
INDEX CALL	-37414	-113060	323421	360835	INDEX CALL	0	0	0	0
INDEX PUT	25515	-196621	390271	364756	INDEX PUT	264	5635	147670	147406
STK FUT	-9028	56145	-90421	-81393	STK FUT	-4587	-10338	-1515353	-1510766
CLIENTS	TODAY	PREV DAY	NET	Net 1 Day Ago	PRO	TODAY	PREV DAY	NET	Net 1 Day Ago
CLIENTS INDEX FUT	TODAY -7087	PREV DAY 4053	NET -35146	Net 1 Day Ago -28059	PRO INDEX FUT	TODAY 8792	PREV DAY -18948	NET -4901	Net 1 Day Ago -13693
	_			, ,	_	_			
INDEX FUT	-7087	4053	-35146	-28059	INDEX FUT	8792	-18948	-4901	-13693

Inference:

Sold 1,730 Lots of Index Futs, Sold 37,414 Lots of Index Calls, Bought 25,515 Lots of Index Puts, Sold 9,028 Lots of Stock Futs...

Daily Derivative Report

15TH Sept 2023

Disclosures:

The following Disclosures are being made in compliance with the SEBI Research Analyst Regulations 2014 (herein after referred to as the Regulations).

- 1. Axis Securities Ltd. (ASL) is a SEBI Registered Research Analyst having registration no. INH000000297. ASL, the Research Entity (RE) as defined in the Regulations, is engaged in the business of providing Stock broking services, Depository participant services & distribution of various financial products. ASL is a subsidiary company of Axis Bank Ltd. Axis Bank Ltd. is a listed public company and one of India's largest private sector bank and has its various subsidiaries engaged in businesses of Asset management, NBFC, Merchant Banking, Trusteeship, Venture Capital, Stock Broking, the details in respect of which are available on www.axisbank.com.
- 2. ASL is registered with the Securities & Exchange Board of India (SEBI) for its stock broking & Depository participant business activities and with the Association of Mutual Funds of India (AMFI) for distribution of financial products and also registered with IRDA as a corporate agent for insurance business activity.
- 3. ASL has no material adverse disciplinary history as on the date of publication of this report.
- 4. I/We, authors (Research team) and the name/s subscribed to this report, hereby certify that all of the views expressed in this research report accurately reflect my/our views about the subject issuer(s) or securities. I/We (Research Analyst) also certify that no part of my/our compensation was, is, or will be directly or indirectly related to the specific recommendation(s) or view(s) in this report. I/we or my/our relative or ASL or its Associate does not have any financial interest in the subject company. Also I/we or my/our relative or ASL or its Associates may have beneficial ownership of 1% or more in the subject company at the end of the month immediately preceding the date of publication of the Research Report. Since associates of ASL are engaged in various financial service businesses, they might have financial interests or beneficial ownership in various companies including the subject company/companies mentioned in this report. I/we or my/our relative or ASL or its associate does not have any material conflict of interest. I/we have not served as director / officer,employee, etc. in the subject company in the last 12-month period.

Research Team

Sr. No	Name	Designation	E-mail
1	Rajesh Palviya	Technical & Derivative Analyst - (Head)	rajesh.palviya@axissecurities.in
2	Rahil Vora Derivative Analyst		rahil.vora@axissecurities.in
3	Hemang.Gor	Derivative Analyst	hemang.gor@axissecurities.in

- 5. ASL or its Associates has not received any compensation from the subject company in the past twelve months. I/We or ASL or its Associate has not been engaged in market making activity for the subject company.
- 6. In the last 12-month period ending on the last day of the month immediately preceding the date of publication of this research report, ASL or any of its associates may have:
 - i. Received compensation for investment banking, merchant banking or stock broking services or for any other services from the subject company of this research report and / or;
 - ii. Managed or co-managed public offering of the securities from the subject company of this research report and / or;
 - iii. Received compensation for products or services other than investment banking, merchant banking or stock broking services from the subject company of this research report;

ASL or any of its associates have not received compensation or other benefits from the subject company of this research report or any other third-party in connection with this report.

Term& Conditions:

This report has been prepared by ASL and is meant for sole use by the recipient and not for circulation. The report and information contained herein is strictly confidential and may not be altered in any way, transmitted to, copied or distributed, in part or in whole, to any other person or to the media or reproduced in any form, without prior written consent of ASL. The report is based on the facts, figures and information that are considered true, correct, reliable and accurate. The intent of this report is not recommendatory in nature. The information is obtained from publicly available media or other sources believed to be reliable. Such information has not been independently verified and no guaranty, representation of warranty, express or implied, is made as to its accuracy, completeness or correctness. All such information and opinions are subject to change without notice. The report is prepared solely for informational purpose and does not constitute an offer document or solicitation of offer to buy or sell or subscribe for securities or other financial instruments for the clients. Though disseminated to all the customers simultaneously, not all customers may receive this report at the same time. ASL will not treat recipients as customers by virtue of their receiving this report.

Daily Derivative Report

15TH Sept 2023

Disclaimer:

Nothing in this report constitutes investment, legal, accounting and tax advice or a representation that any investment or strategy is suitable or appropriate to the recipient's specific circumstances. The securities and strategies discussed and opinions expressed, if any, in this report may not be suitable for all investors, who must make their own investment decisions, based on their own investment objectives, financial positions and needs of specific recipient.

This report may not be taken in substitution for the exercise of independent judgment by any recipient. Each recipient of this report should make such investigations as it deems necessary to arrive at an independent evaluation of an investment in the securities of companies referred to in this report (including the merits and risks involved), and should consult its own advisors to determine the merits and risks of such an investment. Certain transactions, including those involving futures, options and other derivatives as well as non-investment grade securities involve substantial risk and are not suitable for all investors. ASL, its directors, analysts or employees do not take any responsibility, financial or otherwise, of the losses or the damages sustained due to the investments made or any action taken on basis of this report, including but not restricted to, fluctuation in the prices of shares and bonds, changes in the currency rates, diminution in the NAVs, reduction in the dividend or income, etc. Past performance is not necessarily a guide to future performance. Investors are advise necessarily a guide to future performance. Investors are advised to see Risk Disclosure Document to understand the risks associated before investing in the securities markets. Actual results may differ materially from those set forth in projections. Forward-looking statements are not predictions and may be subject to change without notice.

ASL and its affiliated companies, their directors and employees may; (a) from time to time, have long or short position(s) in, and buy or sell the securities of the company(ies) mentioned herein or (b) be engaged in any other transaction involving such securities or earn brokerage or other compensation or act as a market maker in the financial instruments of the company(ies) discussed herein or act as an advisor or investment banker, lender/borrower to such company(ies) or may have any other potential conflict of interests with respect to any recommendation and other related information and opinions. Each of these entities functions as a separate, distinct and independent of each other. The recipient should take this into account before interpreting this document.

ASL and / or its affiliates do and seek to do business including investment banking with companies covered in its research reports. As a result, the recipients of this report should be aware that ASL may have a potential conflict of interest that may affect the objectivity of this report. Compensation of Research Analysts is not based on any specific merchant banking, investment banking or brokerage service transactions. ASL may have issued other reports that are inconsistent with and reach different conclusion from the information presented in this report.

Neither this report nor any copy of it may be taken or transmitted into the United State (to U.S. Persons), Canada, or Japan or distributed, directly or indirectly, in the United States or Canada or distributed or redistributed in Japan or to any resident thereof. If this report is inadvertently sent or has reached any individual in such country, especially, USA, the same may be ignored and brought to the attention of the sender. This report is not directed or intended for distribution to, or use by, any person or entity who is a citizen or resident of or located in any locality, state, country or other jurisdiction, where such distribution, publication, availability or use would be contrary to law, regulation or which would subject ASL to any registration or licensing requirement within such jurisdiction. The securities described herein may or may not be eligible for sale in all jurisdictions or to certain category of investors.

The Disclosures of Interest Statement incorporated in this document is provided solely to enhance the transparency and should not be treated as endorsement of the views expressed in the report. The Company reserves the right to make modifications and alternations to this document as may be required from time to time without any prior notice. The views expressed are those of the analyst(s) and the Company may or may not subscribe to all the views expressed therein.

Copyright in this document vests with Axis Securities Limited.

Axis Securities Ltd, Unit No.1001, 10th Floor, Level-6, Q2 Building, Aurum, Q Parc, Plot No. 4/1, TTC, Thane – Belapur Road, Ghansoli, Navi Mumbai. – 400 710.Compliance Officer: Anand Shaha, Email: compliance.officer@axisdirect.in, Tel No: 022-42671582. SEBI-Portfolio Manager Reg. No. INP000000654



